

Airway Management



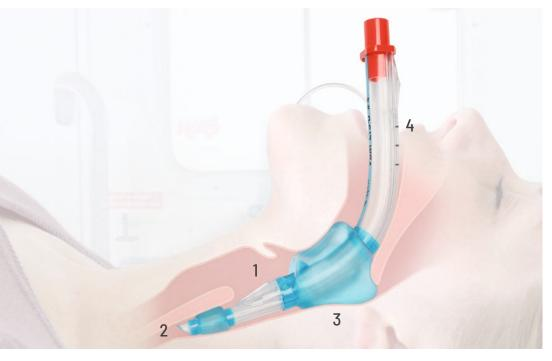
Laryngeal Tubes / Cuff Pressure Gauges / Intubation Aids / Cricothyrotomy Airway Devices for Endoscopy / Resuscitators / Face Masks Manual Suction Pump / Pelvic Sling / Simulators



The medical devices in this catalogue do not contain phthalates which require labelling according to CLP Regulation (EC) 1272/2008.

Intubating Laryngeal Tube iLTS-D Cuff Pressure Gaug Cuff Controller Page 7 Cuff Manometer Intubation Ai S-Guide i-Bougie X-Changer Pocket Introducer Stylet Cricothyrotor Ouicktrach I + II ScalpelCric Surgicric II + III Manujet III Jet-Ventilation Catheters Airway Devices for Endosco Endoscopy Mask Bronchoscope Airway Resuscitator Silicone Resuscitator Bag PVC Resuscitator Bag PVC Face Mask Page 22- PVC Face Mask Manual Suction Pump Page Pelvic Sli Manual Suction Pump Page		Laryngeal Tubes —
Cuff Controller Cuff Manometer Intubation Ai S-Guide i-Bougie X-Changer Pocket Introducer Stylet Cricothyrotor Quicktrach I + II ScalpelCric Surgicric II + III Manujet III Jet-Ventilation Catheters Airway Devices for Endosco Endoscopy Mask Bronchoscope Airway Resuscitator Silicone Resuscitator Bag PVC Resuscitator Bag PVC Resuscitator Bag Face Mask Page 22- PVC Face Mask Manual Suction Pump Manual Suction Pump Page	· ·	Page 4 - 6
Cuff Manometer S-Guide Facude Facude S-Guide Face Mask Page 10- Intubation Ai Page 14- Intubation Ai Intubation		——————————————————————————————————————
S-Guide i-Bougie X-Changer Pocket Introducer Stylet Cricothyrotor Ouicktrach I + II ScalpelCric Surgicric II + III Manujet III Jet-Ventilation Catheters Endoscopy Mask Bronchoscope Airway Resuscitator Bag PAge 20- PVC Resuscitator Bag Page 22- PVC Face Mask Page 22- PVC Face Mask Manual Suction Pump Page Pelvic Sli		Page 7 - 9
i-Bougie X-Changer Pocket Introducer Stylet Cricothyrotor Quicktrach I + II ScalpelCric Surgicric II + III Manujet III Jet-Ventilation Catheters Endoscopy Mask Bronchoscope Airway Resuscitator Bag Page 20- PVC Resuscitator Bag Face Mask Page 22- PVC Face Mask Page 22- Manual Suction Purp Manual Suction Purp Page Pelvic Sli		Intubation Aids
Quicktrach + Page 14 - ScalpelCric Surgicric + Manujet Manujet Jet-Ventilation Catheters	-Bougie K-Changer Pocket Introducer	Page 10 – 13
ScalpelCric Surgicric II + III Manujet III Jet-Ventilation Catheters Airway Devices for Endosco Endoscopy Mask Bronchoscope Airway Resuscitator Silicone Resuscitator Bag Page 20- PVC Resuscitator Bag Face Mask Silicone Face Masks Page 22- Manual Suction Pump Page Pelvic Sli		Cricothyrotomy —
Endoscopy Mask Bronchoscope Airway Resuscitator Silicone Resuscitator Bag Page 20- PVC Resuscitator Bag Face Mask Silicone Face Masks Page 22- PVC Face Mask Page 22- Manual Suction Pump Page Pelvic Sli	ScalpelCric Surgicric II + III Manujet III	Page 14 - 18
Bronchoscope Airway Resuscitator Silicone Resuscitator Bag Page 20- PVC Resuscitator Bag Face Mas Silicone Face Masks PVC Face Mask Manual Suction Pur Page Pelvic Sli		Airway Devices for Endoscopy —
Silicone Resuscitator Bag PVC Resuscitator Bag Face Mas Silicone Face Masks Page 22- PVC Face Mask Manual Suction Purp Page Pelvic Sli		Page 19
Silicone Resuscitator Bag PVC Resuscitator Bag Face Mas Silicone Face Masks Page 22- PVC Face Mask Manual Suction Purp Page Pelvic Sli		Resuscitators —
Silicone Face Masks PVC Face Mask Manual Suction Pur Page Pelvic Sli		Page 20 – 21
PVC Face Mask Manual Suction Purp Page Pelvic Sli		Face Masks —
Manual Suction Pump Page Pelvic Sli		Page 22 - 23
Pelvic Sli		— Manual Suction Pump —
	1anual Suction Pump	Page 24
Pelvic Sling Page		——————————————————————————————————————
	Pelvic Sling	Page 25
Simulato		Simulators —
Bill III Transparent Head Crico-Trainer	ransparent Head	Page 26 – 27
List of Reference		List of References —

Laryngeal Tube LTS-D The 2nd generation supraglottic airway device





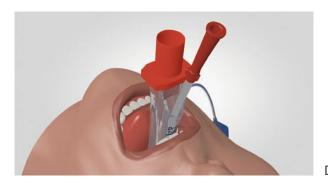
The Laryngeal Tube LTS-D is a 2nd generation supraglottic airway (with drain tube) and an alternative adjunct to temporarily secure the airway during emergency situations, e.g. cardiopulmonary resuscitation, in hospital as well as prehospital environments.

It is easy to insert and use, even with minimal training (1). In situations with limited space or in patients with minimal mouth opening the slim design of the laryngeal tube facilitates insertion (2).

The teeth mark is an indicator regarding the correct depth of insertion and for orientation and repositioning purposes. The colour coded system has proven invaluable in emergencies as the syringe and connectors indicate the recommended maximum inflation volume.

Features

- 1 Multiple ventilation outlets for efficient ventilation
- 2 Drain tube to prevent the risk of aspiration
- 3 Thin walled cuffs allow maximum airway leak pressure and reduce the spread of aerosol thanks to efficient pharyngeal sealing. The seal is achieved even at low cuff pressure ($< 60 \text{ cm H}_20$) making the LTS-D atraumatic to the mucosa.
- 4 Teeth mark as indicator for correct depth of insertion



Drain Tube with inserted 18 Fr Gastric Tube

Clinical Features



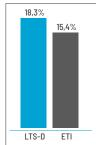
Exchange of LTS-D for Tracheal Tube using Video laryngoscopy and a Bougie



Reduction of Aerosol Spread (3)







Higher 72-hour survival in adults with OHCA (LTS-D compared to ETI) (5)

Order information

Laryngeal Tube LTS-D / For single use, sterile

Size	Patient	Weight / Height	Drain tube	Fiberscope	Colour	Single-Set With colour coded syringe	Set of 10	Emergency-Set With colour coded syringe
0	Newborn	< 5 kg	10 Fr	< 3.0 mm		REF 32-06-100-1	REF 32-06-000-1	
1	Infant	5 – 12 kg	10 Fr	< 3.0 mm		REF 32-06-101-1	REF 32-06-001-1	Children
2	Child	12 – 25 kg	16 Fr	< 4.0 mm		REF 32-06-102-1	REF 32-06-002-1	(# 0, 1, 2, 2.5) REF 32-06-309-1
2.5	Child	125 - 150 cm	16 Fr	< 4.0 mm		REF 32-06-125-1	REF 32-06-025-1	
3	Adult	< 155 cm	18 Fr	< 6.0 mm		REF 32-06-103-1	REF 32-06-003-1	Adults
4	Adult	155 – 180 cm	18 Fr	< 6.0 mm		REF 32-06-104-1	REF 32-06-004-1	(# 3, 4, 5) REF 32-06-209-1
5	Adult	> 180 cm	18 Fr	< 6.0 mm		REF 32-06-105-1	REF 32-06-005-1	

Syringe for Laryngeal Tube / Colour coded, with Luer attachment, for single use

Size	REF	Box
20 ml	54-04-111	10
60 ml	54-04-444	10
100 ml	54-04-555	10



Biteblock with elastic necktape / For single use, sterile

Size	For Tracheal Tube	Size Laryngeal Tube	Size Laryngeal Mask	REF	Box
4	6.5 – 8.0 mm I.D.	-	2, 2.5	40-66-040-1	20
5	8.5 – 11.0 mm I.D.	2, 2.5	-	40-66-050-1	20
6	-	3, 4, 5	3, 4, 5	40-66-060-1	20



Additional information



Application Video



Brochure







Annotated Bibliography

- S-Guide and i-Bougie see page 10 and 11

- Cuff Pressure Gauge Universal see page 8

- References see page 28

Intubating Laryngeal Tube iLTS-D VBM's 3rd generation supraglottic airway device





Features







Intubation Ventilation **Drain Tube**

Order information

Intubating Laryngeal Tube iLTS-D / For single use, sterile

Size	Patient	Single-Set 1x iLTS-D 1x Syringe	Set of 10 10 x iLTS-D	Intubation Set 1x iLTS-D 1x ET Tube with Stabilizer 1x Syringe
2.5/3	125 - 155 cm	REF 32-08-123-1	REF 32-08-023-1	REF 32-08-309-1
4/5	≥ 155 cm	REF 32-08-145-1	REF 32-08-045-1	REF 32-08-209-1

ET Tube with Stabilizer / Armored, for single use, sterile

Size	For iLTS-D Size	REF	Box		
5.5 mm I.D.	2.5/3	31-40-055-1	10		
7.5 mm I.D.	4/5	31-40-075-1	10		

Additional information



Annotaated Bibliography

/ Cuff Pressure Gauges

Cuff pressure gauges have been established as a standard device in many clinical institutions. More and more societies of anaesthesiology and intensive care throughout the world are endorsing the systematic control of cuff pressure in the recommendation of their guidelines. Ventilator-associated pneumonia (VAP) is the leading nosocomial cause of mortality in the Intensive Care Unit and has significant impact on hospital costs and length of stay. A leading cause of VAP is micro-aspiration of potentially infectious secretions through microchannels formed from infolding of redundant cuff material after inflation. Cuff pressure management can contribute to reduce tracheal ischemia and subsequent complications. Availability of the device and precision of the measurement are fundamental to the success of treatments.

/ Cuff Controller

Automatic Cuff Pressure Gauge

The Cuff Controller is an electronic device that has been developed for the continuous control and monitoring of cuff pressure.

It has proven showing effectiveness in maintaining the cuff pressure in the recommended range in ICU patients.





Front Side

- Large LCD display
- Intuitive cuff pressure adjustment
- Adjustable range: 0 60 cmH₂0
- Integrated alarms for over-pressure or leakage



Back Side

Universal clamp for fixation to 25 mm standard rail

Order information

Features

Cuff Controller / With battery, universal clamp and Connecting Tubing (200 cm)

REF Box 55-13-500 1 Connecting Tubing for Cuff Controller / For single use, material: PVC

Length	REF	Box
200 cm	54-05-113	10

Male Luer



/ Cuff Manometer

Cuff Pressure Gauges are used to adjust and control the pressure of tracheal tube cuffs and cuffs of supraglottic airway devices. The ergonomically designed Cuff Pressure Gauges are compact, robust and portable and are characterised by their accuracy and precision. The analogue system is independent from any energy source and therefore no power supply or batteries are required.

The colour coded areas on the scale help to display the ideal pressure to maintain tracheal mucosal capillary blood flow.



Universal Pediatric Pocket Sensitive Monitor

Order information

Cuff Manometer / Analogue Cuff Pressure Gauge with Connecting Tubing (100 cm)

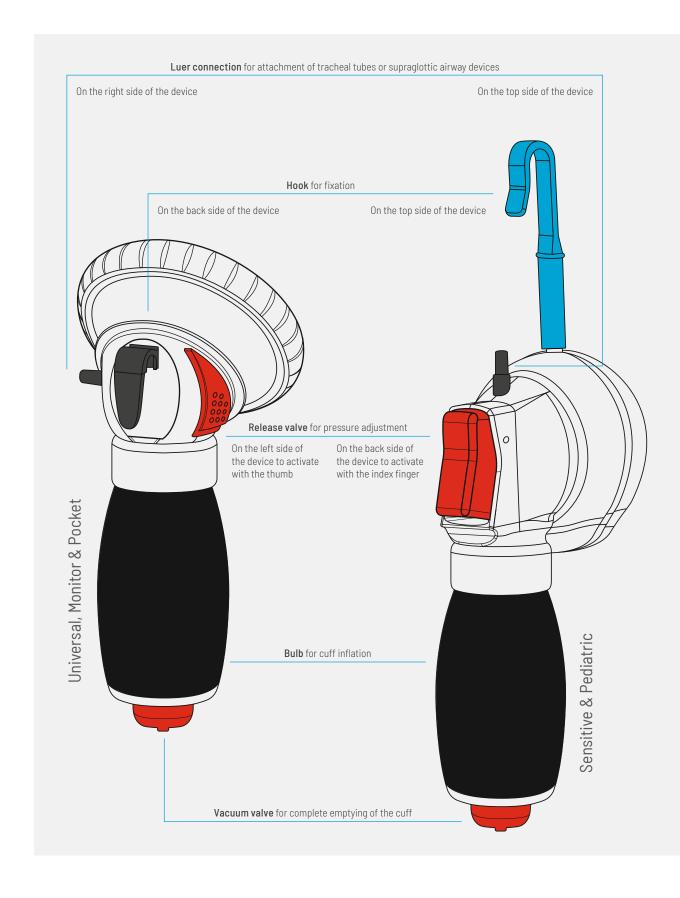
	Universal	Monitor	Pocket	Sensitive	Pediatric	Box
	REF 54-07-000	REF 54-05-000	REF 54-04-000	REF 54-03-001	REF 54-02-001	1
Pressure range	0 - 120 cmH ₂ 0	0 - 120 cmH ₂ 0	0 - 120 cmH ₂ 0	0-120 cmH ₂ 0	$0-60cmH_2O$	
Scale	Ø 68 mm	Ø 68 mm	Ø 50 mm	Ø 50 mm	Ø 50 mm	

Accessories

Connecting Tubing / For single use, material: PVC

Length	REF	Вох	Male Luer	Luer Lock
100 cm	54-05-112	10		-8-

Features







Application Video




Brochure



Annotated Bibliography

S-Guide

Malleable Intubating Guide for Difficult Airway Management



The S-Guide is an intubation aid for difficult airway management and facilitates orotracheal intubation, especially in patients where visualisation of the glottis is inadequate.

Due to its **malleability**, it is suitable for direct and indirect laryngoscopy, in particular for video laryngoscopes with non channelled blades.

Supplied with two types of 0_2 Connectors, **oxygenation*** is possible throughout the whole intubating process, not impairing oxygenation even when the S-Guide is bent. For patient safety the S-Guide is provided with a coloured, preformed and atraumatic **soft tip**.

 * Oxygenation is possible with the sizes 11 Fr and 15 Fr. Oxygenation is not possible with the size 8 Fr.

Features








Malleability

Oxygenation*

Soft tip



Order information

S-Guide / Two types of O₂ Connectors included, for single use, sterile

Size	Length	Centimetre marking	For Tracheal Tube	REF	Box
8 Fr	40 cm	5 to 30 cm	≥ 3.0 mm I.D.	33-92-400-1	5
11 Fr	65 cm	5 to 40 cm	≥ 4.5 mm I.D.	33-91-650-1	5
15 Fr	65 cm	5 to 40 cm	≥ 6.0 mm I.D.	33-90-650-1	5

Additional information







Application Video B

Brochure

Recommendation of use

Annotated Bibliography

/ i-Bougie

The versatile Introducer to facilitate difficult intubation

The i-Bougie is an effective device to facilitate orotracheal intubation, especially in patients where visualization of the glottis is inadequate.

Made of HDPE* material (non-PVC) with specific mechanical properties, the i-Bougie is shapeable according to the laryngoscope blade and the low friction surface facilitates easy railroading of the tracheal tube. The design of the distal tip is atraumatic and rounded and provides additional confidence to the user.

The i-Bougie is hollow and supplied with two types of O_2 Connectors allowing oxygen flow through the lateral openings at the distal tip.





Features







Shapeability

Oxygenation

Rounded tip





Order information

i-Bougie / Two types of O_2 Connectors included, for single use, sterile

Size	Length	Centimetre marking	For Tracheal Tube	REF	Box
14 Fr	70 cm	5 to 40 cm	≥ 6.0 mm I.D.	33-70-700-1	5

Additional information



Application Video





Brochure

Flver

Annotated Bibliography


/ X-Changer

To maintain the airway during tracheal tube exchange



The X-Changer is designed to facilitate tracheal tube exchange with the possibility for temporary oxygenation. 3 sizes are available to minimize the gap between I.D. of tracheal tube and O.D. of catheter to avoid impingement upon the arytenoids (6). The catheter is made of soft material for better patient tolerance. When used as placeholder for extubation it can be left in situ until the need for reintubation is deemed unlikely (7, 8). Maintaining airway access increases the probability of success should reintubation of the patient with a difficult airway become necessary (9). The X-Changer can be used to increase the safety of changing tracheal tubes (10).

Features




Soft tip

- Blunt tip is flexible and atraumatic
- Colour coded for easy size recognition



Oxygenation

- Hollow catheter with lateral openings to deliver oxygen
- Supplied with two types of O₂ connectors



Centimetre markings

- For safe determination of the insertion depth
- Allow proper alignment with the tracheal tube



Order information

X-Changer / For single use, sterile

Size	Length	Centimetre marking	For Tracheal Tube	REF	Box
11 Fr	80 cm	5 to 40 cm	≥ 4.0 mm I.D.	33-42-800-1	5
14 Fr	80 cm	5 to 40 cm	≥ 5.0 mm I.D.	33-41-800-1	5
19 Fr	80 cm	5 to 40 cm	≥ 7.0 mm I.D.	33-40-800-1	5

Additional information







Application Video

Brochure

Intubation Aids

Annotated Bibliography - References see page 28

/ Pocket Introducer

The smallest packaged Introducer



- Ideal space solution for emergency bags and vehicles, helicopters, doctors' gown, crash carts, etc.
- Folded to 20 cm, unfolds to 65 cm with only 3 clicks
- Ready for use within seconds
- Preformed tip
- Centimetre marking from 10 to 40 cm



Plastic cartridge

Order information

Pocket Introducer / For single use, sterile

SizeLengthCentimetre markingFor Tracheal TubeREFBox15 Fr65 cm10 to 40 cm $\geq 6.0 \text{ mm I.D.}$ 33-80-650-15

Pocket Introducer / In robust plastic cartridge, for single use, sterile

Size	Length	Centimetre marking	For Tracheal Tube	REF	Box
15 Fr	65 cm	10 to 40 cm	> 6.0 mm L.D.	33-81-650-1	1

Additional information





Application Video

Annotated Bibliography

/ Stylet

To preform the Tracheal Tube



- Soft, atraumatic tip
- With and without moveable silicone connector

Order information

Stylet / Reusable

Size	Length	For Tracheal Tube	Without silicone connector	Box	With moveable silicone connector (15 mm I.D.)	Box
Small	34 cm	2.5 – 3.5 mm I.D.	REF 90-10-111	25	REF 90-10-001	10
Medium	38 cm	4.0 - 4.5 mm I.D.	REF 90-10-222	25	REF 90-10-002	10
Large	45 cm	5.0 - 6.5 mm I.D.	REF 90-10-333	25	REF 90-10-003	10
Large	45 cm	7.0 – 11.0 mm I.D.	REF 90-10-444	25	REF 90-10-004	10

Additional information



Annotated Bibliography

Quicktrach I + II

Percutaneous Cricothyrotomy

Quicktrach I and Quicktrach II (with cuff) are two percutaneous cricothyrotomy sets according to the catheter-over-needle technique. The sterile sets are pre-assembled and immediately ready for use.

Order information

Quicktrach I / In blister packaging, for single use, sterile

Patient	Cannula	REF	Box
Child	2.0 mm I.D.	30-04-002-1	1
Adult	4.0 mm I.D.	30-04-004-1	1

Quicktrach I / In plastic tube, for single use, sterile

Patient	Cannula	REF	Box
Child	2.0 mm I.D.	30-04-902-1	1
Adult	4.0 mm I.D.	30-04-904-1	1







Plastic tube Ideal for emergency bags Dimension: (L) 23 cm, (Ø) 5 cm



Order information

Quicktrach II / With cuff, in blister packaging, for single use, sterile

Patient	Cannula	REF	Box
Adult	4.0 mm I.D.	30-10-004-1	1

Quicktrach II / With cuff, in plastic tube, for single use, sterile

Patient	Cannula	REF	Box
Adult	4.0 mm I.D.	30-10-904-1	1



Blister packaging



Plastic tube Ideal for emergency bags Dimension: (L) 23 cm, (Ø)5 cm





Application Video Quicktrach I



Application Video Quicktrach II



Brochure Quicktrach I



Annotated Bibliography

/ ScalpelCric

Surgical Cricothyrotomy – Scalpel technique



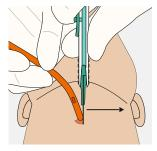


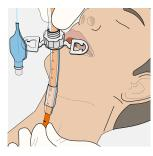
ScalpelCric is a surgical set for cricothyrotomy according to the scalpel technique. The set has been developed to match the latest recommendations from the DAS (Difficult Airway Society) 2015 Guidelines.

Based on the simple description of "stab, twist, bougie, tube", the ScalpelCric is meant to facilitate the execution of eFONA (emergency Front Of Neck Access) in a CICO situation (Cannot Intubate – Cannot Oxygenate). The set is packed in a specific sterile pouch with each component organised in the order of use. This can be important at the critical time of the procedure.









1. Stab

2. Twist

3. Bougie

4. Tube

Content

1 Scalpel # 10 **2** 14 Fr Bougie (40 cm)

4 Extension tubing **5** Syringe 10 ml

3 6.0 mm I.D. tube with cuff **6** Necktape

Robust packaging and compact pack size to fit emergency bags, backpacks, crash carts, etc.





ScalpelCric / For single use, sterile

REF	Box
30-08-447-1	1

Pack size: 31.5 cm (L) x 15.2 cm (W) x 5.0 cm (H) Unfolded size / sterile field: 56 cm (L) x 39 cm (W)

Additional information

Order

information



Application Video



Brochure ScalpelCric



Flyer ScalpelCric



Flyer Cricothyrotomy



Annotated Bibliography

/ Surgicric II + III



The Surgicric is a cricothyrotomy set to maintain ventilation in case of obstruction of the upper airway.

Surgicric II is applied to the classical surgical technique.
Surgicric III allows a cricothyrotomy according to the Seldinger technique.

The unique instrument packing system provides the following advantages to the user:

- Clear overview of all components
- Sterile application in any environment
- Small pack size, making it ideal for emergency bags

The main feature of Surgicric is the special combination of tube and dilator. The locking mechanism and the soft tip maximise patient safety and reduce the risk of injury.

Features



Atraumatic



Locking mechanism



Patient safety



Individually adjustable

/ Surgicric II

Surgical Cricothyrotomy - Classical surgical technique



Content

1 Safety scalpel #11 2 Syringe 10 ml

36.0 mm I.D. cuffed tube with dilator

diately ready for use.

4 Necktape

5 Extension tubing

6 Tracheal hook

7 Blunt scissors 8 Speculum

The set is packed in a specific sterile pouch and imme-



Pack size: 31.5 cm (L) x 15.2 cm (W) x 5.0 cm (H)

Order information

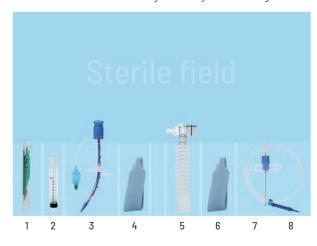
Surgicric II / For single use, sterile

REF	Box	
30-08-117-1	1	

Unfolded size / sterile area: 56 cm (L) x 39 cm (W)

Surgicric III

Percutaneous Cricothyrotomy - Seldinger technique



Content

1 Safety scalpel #11 2 Syringe 10 ml

36.0 mm I.D. cuffed tube with dilator

4 Necktape for tube

5 Extension tubing

6 Necktape for cannula

7 Introducer catheter (needle & cannula)

8 Guidewire

The set is packed in a specific sterile pouch and immediately ready for use.



Unfolded size / sterile area: 56 cm (L) x 39 cm (W)

Order information

Surgicric III / For single use, sterile

REF	Box
30-08-227-1	1

Additional information



Application Video Surgicric II



Application Video Surgicric III

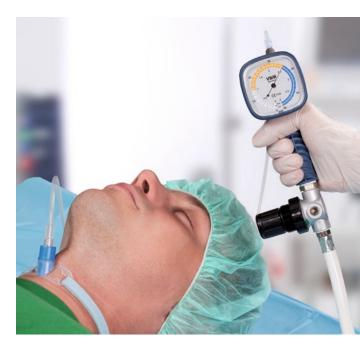


Annotated Bibliography

/ Manujet III

The Manujet III is a manually controlled oxygen delivery system used for transtracheal ventilation.

It is recommended for emergency rooms, crash carts, ambulances and operating rooms as it offers a quick and efficient oxygenation of a patient.



Order information

Manujet III / In a case with 4 m pressure hose, Jet-Ventilation Catheters acc. to Ravussin (13 G, 14 G, 16 G) and 100 cm Connecting Tube

REF	Box
30-01-003	1

Manujet III / Ditto but with NIST plug and without pressure hose

REF	Box
30-01-003NIST	1

Connecting Tube for Manujet III / Length 100 cm, non sterile

REF	Box
54-05-111	10



Jet-Ventilation Catheters

Percutaneous Cricothyrotomy

Jet-Ventilation Catheters acc. to Ravussin / For single use, sterile

	Size	Emergency Set With syringe	Box	Anaesthesia Set Without syringe	Вох
	13 G	REF 30-02-913-1	1	REF 30-02-013-1	5
	14 G	REF 30-02-914-1	1	REF 30-02-014-1	5
Ī	16 G	REF 30-02-918-1	1	REF 30-02-018-1	5

Additional information



Annotaated Bibliography



Order

information

/ Endoscopy Mask

Allows endoscopy and simultaneous ventilation during fiberoptic intubation, bronchoscopy, gastroenterology or transesophageal echocardiography. A specific membrane prevents airway leak at any step of the procedure, providing an excellent seal on the patient's face and during insertion of the endoscope or a tracheal tube. It is especially beneficiary to patient comfort and the working quality of the practitioner during awake procedures.

Order information

Endoscopy Mask / For single use, material: PVC

Size	Membrane	REF	Box
0	2.0 mm I.D.	30-40-000	6
1	2.0 mm I.D.	30-40-111	6
3	3.0 mm I.D.	30-40-333	6
3	5.0 mm I.D.	30-40-335	6
5	5.0 mm I.D.	30-40-555	6
5	10.0 mm I.D.	30-40-777	6



Fixation Tape / For single use, material: Isoprene

Patient	REF	Box
Adult	35-30-255	10

 Hole
 REF
 Box

 2.0 mm I.D.
 30-40-121
 5

 3.0 mm I.D.
 30-40-123
 5

Membrane / For single use, material: Silicone

5.0 mm I.D. **30-40-125** 5 10.0 mm I.D. **30-40-127** 5



Fixation Tape / Reusable, material: Silicone

Patient	REF	Box
Child	35-70-155	10
Adult	35-70-255	10

Hook Ring / Fits for Endoscopy Masks, for single use, material: PA

REF	Box
30-40-266	10





Additional information



Brochure



Application Video Echocardiography



Application Video Endoscopy



Application Video Fiberoptic intubation



Application Video Sedation during gastrointestinal endoscopy

Bronchoscope Airway

The lumen is large enough to guide the fiberscope and tracheal tube. The length is designed to form a path leading to the glottis. The Airway has a lateral opening for easy removal after intubation. The external biteblock protects the fiberscope.

Order information

Bronchoscope Airway / With integrated biteblock, for single use, sterile, material: EVA

Size	Length	REF	Box
0	36 mm	30-40-400-1	10
2	65 mm	30-40-420-1	10
4	85 mm	30-40-440-1	10



/ Silicone Resuscitator Set



Order information

Set for Infant /

In a rigid, transparent carrying case, Silicone Resuscitator Bag 280 ml, Silicone Face Mask size 1, Reservoir Bag 600 ml, $200\,\mathrm{cm}\,0_2$ -Tubing

REF	Box
88-10-390	1

Set for Child /

In a rigid, transparent carrying case, Silicone Resuscitator Bag 450 ml, Silicone Face Mask size 3, Reservoir Bag 2500 ml, $200\,\mathrm{cm}\,0_2$ -Tubing

REF	Box
88-10-290	1

Set for Adult /

In a rigid, transparent carrying case, Silicone Resuscitator Bag 1500 ml, Silicone Face Mask size 5, Reservoir Bag 2500 ml, 200 cm 0₂-Tubing

REF	Box
88-10-190	1







/ Silicone Resuscitator Bag

Order information

Silicone Resuscitator Bag / Reusable

Infant 280 ml Box	Child 450 ml Box	Adult 1500 ml Box
REF 88-10-300 1	REF 88-10-200 1	REF 88-10-100 1







/ PVC Resuscitator Set



Order information

Set for Infant /

In a transparent PE-bag, PVC Resuscitator Bag 280 ml, PVC Face Mask size 1, Reservoir Bag 600 ml, 200 cm 0₂-Tubing

REF Box

84-10-395 6

Set for Child /

In a transparent PE-bag, PVC Resuscitator Bag 450 ml, PVC Face Mask size 3, Reservoir Bag 2500 ml, 200 cm 0₂-Tubing

REF Box 84-10-295 6

Set for Adult /

In a transparent PE-bag, PVC Resuscitator Bag 1500 ml, PVC Face Mask size 5, Reservoir Bag 2500 ml, 200 cm 0₂-Tubing

 REF
 Box

 84-10-195
 6







/ Silicone Face Masks

Order information

Bi-Mask / Reusable

Size	Patient	Connection	Colour	REF	Box
2	Child, small	22 mm I.D.		35-65-222	1
3	Child, large	22 mm I.D.		35-65-223	1
4	Adult, small	22 mm I.D.		35-65-224	1
5	Adult, medium	22 mm I.D.		35-65-225	1
6	Adult, large	22 mm I.D.		35-65-226	1



Rendell Baker Mask / Reusable

Size	Patient	Connection	REF	Box
0	Newborn	22 mm I.D.	35-60-000	10
1	Infant	22 mm I.D.	35-60-001	10
2	Child, small	22 mm I.D.	35-60-002	10
3	Child, large	22 mm I.D.	35-60-003	10



Paediatric Mask / Reusable

Size	Patient	Connection	REF	Box
0	Newborn	15 mm 0.D.	88-11-000	10
1	Infant	15 mm 0.D.	88-11-001	10
2	Child	22 mm I.D.	88-11-002	10



Accessories

Fixation Tape / Reusable, material: Silicone

Patient	REF	Box
Child	35-70-155	10
Adult	35-70-255	10

Fixation Tape / For single use, material: Isoprene

Patient	REF	Box
Adult	35-30-255	10

Hook Ring for Bi-Mask / Reusable, material: PSU

REF	Box
88-60-266	10







/ PVC Face Mask

Order information

PVC Face Mask / With inflatable cushion, for single use

Size	Patient	Connection	Colour	REF	Box
1	Newborn	15 mm 0.D.	-	35-40-201	10
2	Infant	15 mm 0.D.	-	35-40-202	10
3	Child	22 mm I.D.		35-40-203	10
4	Adult, small	22 mm I.D.		35-40-204	10
5	Adult, medium	22 mm I.D.		35-40-205	10
6	Adult, large	22 mm I.D.		35-40-206	10



Accessories

PEEP-Valve / Reusable, material: PSF

Pressure Range	Connection	Colour	REF	Box
2-10 cmH ₂ 0	30 mm I.D. with additional adapter 22 mm 0.D.	Blue	88-13-006	1
5-20 cmH ₂ 0	30 mm I.D. with additional adapter 22 mm 0.D.	Blue	88-13-007	1



30 mm I.D. 22 mm 0.D.

PEEP-Valve / For single use, material: PC

Pressure Range	Connection	Colour	REF	Box
2-10 cmH ₂ 0	30 mm I.D. with additional adapter 22 mm O.D.	Orange	89-13-006	1
5-20 cmH ₂ 0	30 mm l.D. with additional adapter 22 mm 0.D.	Orange	89-13-007	1



30 mm I.D.

22 mm 0.D.

Oxygen Tubing / For single use, material: PVC

Length	REF	Box
200 cm	89-17-000	1



 $\mbox{\bf PEEP-Adapter}$ / $22\,\mbox{mm}$ I.D./ $30\,\mbox{mm}$ O.D., for PEEP-Valve when used with Silicone Resuscitator Bag, reusable, material: PSF

REF	Box			
88-13-003	1			



Reservoir Bag / For single use, material: PVC

Size	REF	Box
600 ml	89-12-020	5
2500 ml	89-12-010	5





Spare parts for Silicone Resuscitators

Non-Rebreathing Valve / Without Pressure Relief, reusable, material: PSF

REF	Box
88-14-000	1

Non-Rebreathing Valve / With Pressure Relief 40 cmH₂O, reusable, material: PSF

REF	Вох
88-15-000	1

Intake Valve / Reusable, material: PSF

REF	Box
88-26-000	1







/ Manual Suction Pump

- Inexpensive alternative for EMS personnel and first responders
- Easily fits in most emergency cases or bags
- Always ready for use, as the operation of the device is independent from any power source



Order information

Manual Suction Pump / Vacuum pump, suction catheters (28 Fr and 40 Fr), container 250 ml, sealing cap, adapter for standard suction catheters, suction cap

Vacuum pump: reusable Accessories: for single use

REF Box 30-55-000 1 Accessory Kit for Manual Suction Pump / Suction catheters (28 $\rm Fr$ and 40 $\rm Fr$), container 250 ml, sealing cap, adapter for standard suction catheters, suction cap For single use

REF	Box
30-56-000	1

All accessories in one set

/ Pelvic Sling

Pneumatic system for the stabilisation of pelvic fractures

The Pelvic Sling is a non-invasive, external pelvis stabiliser for compression and stabilisation of unstable pelvic fractures. The inflatable cuffs exert a lateral pressure to the pelvis for external stabilisation of the pelvic ring to restore the anatomic conditions. Hemorrhage is reduced by reduction of the intra-pelvic volume.



Pelvic Sling in situ with slide splint used as knee fixation



The Pelvic Sling is packed in a compact size bag, ready to use.
Pack size 42 (L) x 19 (W) x 7 (H) cm



1 Slide Splint / Knee Fixation

- To slide the Pelvic Sling underneath the patients pelvis
- After removal used as knee fixation to maintain the internal rotation of the lower extremities

2 Cuffs

- Lateral compression of the pelvis due to pneumatic cuffs
- Minimal mechanical manipulation on the fractured pelvis

3 Manometer

Visual control of the applied pressure

4 Stopcock

- For a leak free transport

5 Hand Inflator

- For inflation and deflation of both cuffs
- Removable for MRI use

Order information

Pelvic Sling / With manometer and hand inflator, for single use

Size	Patient	Hip circumference	REF	Вох
S	Junior	70-90 cm	34-10-006	1
М	Standard	90 - 110 cm	34-10-004	1
L	Large	110 - 140 cm	34-10-005	1

Additional information



Application Video

Annotated Bibliography

/ Airway Management Simulators

Simulation is the ideal method for replicating clinical situation and contributes to improve patient care by enhancing proficiency of practitioners. VBM has developed a wide range of skill-trainers and mannequins with the highest possible fidelity to train all airway procedures.

Bill III

- Tracheal intubation
- Supraglottic airway insertion
- Mask ventilation
- Fiberoptic bronchoscopy (if bronchial tree is connected)
- Fiberoptic intubation
- Video laryngoscopy
- Inflatable tongue for Difficult Airway simulations

No.

Order information

Bill III / Complete with base, carina with bayonet lock and carrying bag

REF		Box		
30-2	9-000	1		

Bronchial tree acc. to Dr. Nakhosteen / For connection to simulator "Bill III"

REF	Box
30-19-400	1



/ Transparent Head

Order information

Transparent Head / For demonstration and positioning of Laryngeal Tubes, with carrying had

REF	Box
30-16-300	1



/ Crico-Trainer

Order information

Crico-Trainer "Adelaide"

The chin is moveable to train cricothyrotomy under more difficult conditions. The skin has two layers to simulate skin and cricothyroid membrane. Complete with 5 skins.

Crico-Trainer "Adelaide" / With 5 skins

REF	Box
30-14-700	1

Crico-Trainer "Frova"

For practising cricothyrotomy and percutaneous tracheostomy, complete with 10 skins and 10 tracheas.

Crico-Trainer "Frova" / With 10 skins and 10 tracheas

REF	Box
30-14-000	1



For fixation of a real animal trachea, complete with 10 skins.

Crico-Trainer "Animal" / With 10 skins

REF	Box
30-14-500	1

Crico-Trainer "Paediatric"

For practising cricothyrotomy on the child, complete with 10 skins.

Crico-Trainer "Paediatric" / With 10 skins

REF	Box
30-14-900	1



Skins /

Crico-Trainer	REF	Box
"Adelaide"	30-14-722	5
"Frova" and "Animal"	30-14-222	10
"Paediatric"	30-14-922	10

Larynx / For Crico-Trainer "Frova" and "Adelaide"

REF	Box
30-14-111	1





Tracheal structure / For Crico-Trainer "Frova"

REF	Box
30-14-444	10

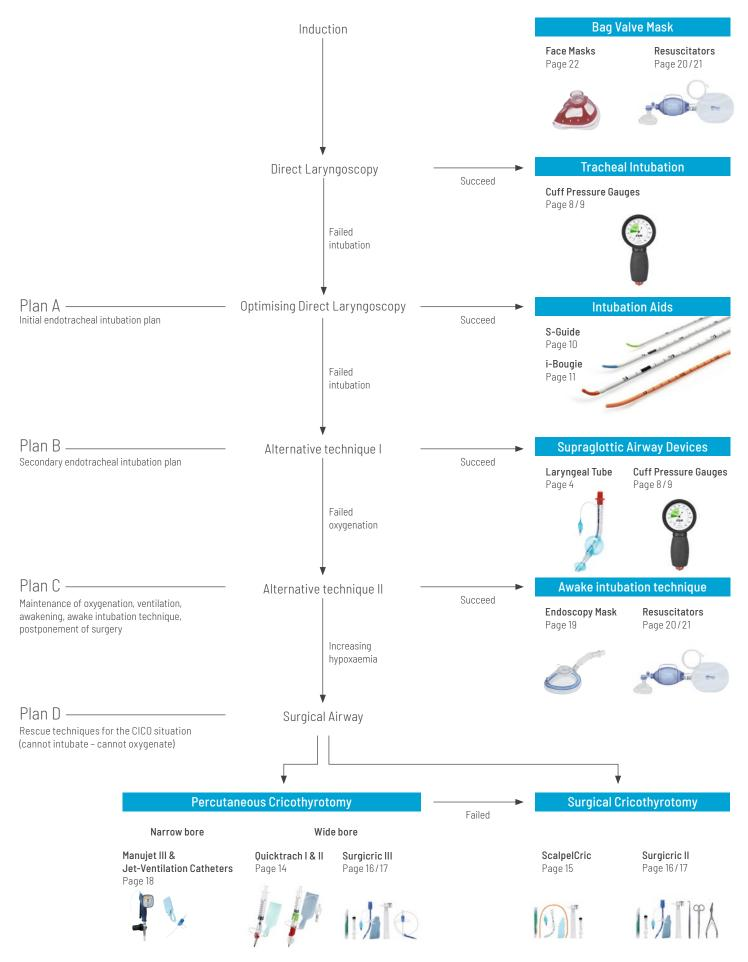


List of References

References

- (1) Genzwürker et al. "Emergency airway management by first responders with the laryngeal tube intuitive and repetitive use in a manikin." Scand J Trauma Resusc Emerg Med 2005; 13; 212–217.
- (2) Knacke, Engelhardt (Hrsg.) Fallbeispiele Rettungsdienst, Band II, S+K Verlag, 2006.
- (3) Ott M, et al., "Exploration of strategies to reduce aerosol-spread during chest compressions: A simulation and cadaver model," Resuscitation, 2020.
- (4) Wiese C:H.R. et al. "Reduction in no flow time using a laryngeal tube. Comparsion to bag-mask ventilation," Anaesthesist, 2008.
- (5) Wang H.E. et al. "Effect of a Strategy of Initial Laryngeal Tube Insertion vs Endotracheal Intubation on 72-Hour Survival in Adults With Out-of-Hospital Cardiac Arrest. A Randomized Clinical Trial," JAMA, 2018.
- (6) C. A. Hagberg and J. L. Benumof, Benumof and Hagberg's airway management, 4rd ed. Philadelphia: Elsevier, p. 767, 2018.
- (7) I. Dornberger, Schwieriges Atemwegsmanagement bei Erwachsenen und Kindern, Stuttgart: Thieme, p. 92, 2013.
- (8) C. A. Hagberg and J. L. Benumof, Benumof and Hagberg's airway management, 4rd ed. Philadelphia: Elsevier, p. 768, 2018.
- (9) C. A. Hagberg and J. L. Benumof, Benumof and Hagberg's airway management, 4rd ed. Philadelphia: Elsevier, p. 861, 2018.
- (10) M. Parotto et al., "Extubation of the Challenging or Difficult Airway," Current anesthesiology reports, pp. 1-7, 2020.

/ VBM Difficult Airway Algorithm



Airway Devices for Endoscopy Airway Management Simulators 19 Non-Rebreathing Valve 23 Airway Management Simulators 26 0 B Company 23 Bi-Mask 22 22 Bill IIII 26 P Biteblock with elastic necktape 5 Pediatric 8 - 9 Bronchala tree acc. to Dr. Nakhosteen 28 Padiatric Mask 22 Bronchoscope Airway 19 Pediatric Mask 22 Bronchoscope Airway 19 Pediatric Mask 22 Connecting Tubing for Cuff Controller 7 Pocket 8 - 9 Connecting Tubing for Cuff Controller 7 Pocket Introducer 13 Connecting Tub for Manujet III 18 PVC Face Mask 22 Connecting Tub for Manujet III 18 PVC Face Mask 22 Conflectory Tromay, "Animal," "Paediatric" 27 Q Circitory Trainer 4 8 - 9 R Cuff Controller 7 Q Rendell Baker Mask 22 E	A		N	
B			Non-Rebreathing Valve	23
Bir Mask	7 m may riamagoment emiliatere	20	0	
Bill III 26 Pediatric 8 - 9 Bitebloc with elastic necktape 5 Pediatric Mask 22 Bronchial tree acc. to Dr. Nakhosteen 19 PEEP-Adapter 23 Bronchoscope Airway 19 PEEP-Valve 23 C PEEP-Valve 23 Connecting Tubing for Cuff Controller 7 Pocket Introducer 35 Connecting Tubing for Cuff Pressure Gauge 8 PVC Resuscitator Set 21 Connecting Tub for Manujet III 18 PVC Face Mask 22 Connecting Tub for Manujet III 18 PVC Face Mask 22 Connecting Tub for Manujet III 18 PVC Face Mask 22 Connecting Tub for Manujet III 18 PVC Face Mask 22 Connecting Tubing 7 0 PVC Face Mask 22 Cricothyrotomy 14-18 Quicktrach I + II 14 Cuff Controller 7 PResult Manufactrach I + II 14 E Each Manufactrach I + II 14 18 E E	В		Oxygen Tubing	23
Biteblock with elastic necktape 5 Pediatric 8-9 Bronchial tree acc. to Dr. Nakhosteen 26 Paediatric Mask 22 Bronchoscope Airway 19 PEEP-Adapter 23 C PCEP-Valve 33 Pocket 8-9 PCEP-Valve 8-9 Connecting Tubing for Cuff Controller 7 Pocket Introducer 13 Connecting Tubing for Cuff Controller 8 PVC Resuscitator Set 21 Connecting Tube for Manujet III 18 PVC Face Mask 22 Crico-Trainer 7 0 14-18	Bi-Mask	22		
Bronchial tree acc. to Dr. Nakhosteen Bronchoscope Airway 26 Paediatric Mask 22 Bronchoscope Airway 19 PEEP-Adapter 23 C PEEP-Valve 23 Connecting Tubing for Cuff Controller 7 Pocket Introducer 13 Connecting Tubing for Cuff Pressure Gauge 8 PVC Resuscitator Set 21 Connecting Tube for Manujet III 18 PVC Resuscitator Set 21 Crico-Trainer "Adelaide", "Frova", "Animal", "Paediatric" 7 0 Cricothyrotomy 14 – 18 Quicktrach I + II 14 Cuff Controller 7 Rendell Baker Mask 22 Cuff Pressure Gauges 7 – 9 Rendell Baker Mask 22 E Reservoir Bag 23 Endoscopy Mask 19 S-Guide 10 ET Tube with Stabilizer 6 S S-Guide 8 – 9 Face Masks 22 ScalpelCric 15 Fixation Tape 19/22 Silicone Resuscitator Bag Set 20 Hook Ring for Bi-Masks 22<			P	
Bronchoscope Airway			Pediatric	8 - 9
C				
Pocket	Bronchoscope All Way	19	•	
Connecting Tubing for Cuff Controller 7 Pocket Introducer 13 Connecting Tubing 25 for Cuff Pressure Gauge 8 PVC Resuscitator Set 21 Connecting Tube for Manujet III 18 PVC Face Mask 22 Cricot Trainer "Adelaide", "Frova", "Animal", "Paediatric" 27 0 Cricothyrotomy 14-18 Quicktrach I + II 14 Cuff Controller 7 Rendell Baker Mask 22 Cuff Pressure Gauges 7-9 Rendell Baker Mask 22 E Reservoir Bag 23 Resultators 20-21 23 Endoscopy Mask 19 3 ET Tube with Stabilizer 6 S F S-Guide 10 Sensitive 8-9 Face Masks 22 ScalpelCric 15 Fixation Tape 19/22 Silicone Resuscitator Bag Set 20 Hook Ring for Bi-Masks 22 Skins for Crico-Trainer 27 Hook Ring for Endoscopy Mask 19 St	С			
Connecting Tubing for Cuff Pressure Gauge 8 PVC Resuscitator Set 21 Connecting Tube for Manujet III 18 PVC Face Mask 22 Connecting Tube for Manujet III 18 PVC Face Mask 22 Crico-Trainer "Tool Tool Tool Tool Tool Tool Tool Tool	Connecting Tubing for Cuff Controller	7		
for Cuff Pressure Gauge 8 PVC Resuscitator Set 21 Connecting Tube for Manujet III 18 PVC Face Mask 22 Crico-Trainer "Adelaide", "Frova", "Animal", "Paediatric" 27 0 Circothyrotomy 14-18 Ouicktrach I + II 14 Cuff Controller 7 R 14 Cuff Manometer 8-9 R 2 Cuff Pressure Gauges 7-9 Rendell Baker Mask 22 E Reservoir Bag 23 Resuscitators 20-21 Endoscopy Mask 19 S S F S-Guide 10 10 Sensitive 8-9 8 9 Face Masks 22 ScalpelCric 15 Fixation Tape 19/22 Silicone Resuscitator Bag Set 22 Hook Ring for Bi-Masks 22 Skins for Crico-Trainer 27 Hook Ring for Endoscopy Mask 19 Surgicric II+III 16-17 Surgicric II+III Surgicric II+IIII 16-17 Int		,		
Crico-Trainer "Adelaide", "Frova", "Animal", "Paediatric" 27 0 Cricothyrotomy 14–18 Quicktrach I + II 14 Cuff Controller 7 Rendell Baker Mask 22 Cuff Pressure Gauges 7–9 Rendell Baker Mask 22 E Reservoir Bag 23 Resuscitators 20–21 ET Tube with Stabilizer 6 S F S-Guide 10 Face Masks 22 ScalpelCric 15 Fixation Tape 19/22 Silicone Resuscitator Bag I Set 20 Fixation Tape 19/22 Silicone Resuscitator Bag I Set 20 Silicone Face Masks 22 Simulators 26–27 Hook Ring for Bi-Masks 22 Skins for Crico-Trainer 27 Hook Ring for Endoscopy Mask 19 Stylet 3 Surgicric II+III 16–17 3 Surgicric II+III 16–17 3 Fabugie 10 13 3 Intubation Aids 10–13 17 17 17 Intubation Laryngeal Tube iLTS-D		8	-	21
"Adelaide", "Frova", "Animal", "Paediatric" 27 Q Cricothyrotomy 14-18 Quicktrach I + II 14 Cuff Manometer 8-9 R		18	PVC Face Mask	22
Cricothyrotomy 14-18 Quicktrach I + II 14 Cuff Controller 7 7 Cuff Manometer 8-9 R Cuff Pressure Gauges 7-9 Rendell Baker Mask 22 E Reservoir Bag 23 Resuscitators 20-21 ET Tube with Stabilizer 6 S F S-Guide 10 Sensitive 8-9 Face Masks 22 ScalpelCric 15 Fixation Tape 19/22 Silicone Resuscitator Bag I Set 20 Slicone Face Masks 22 Simulators 26-27 Hook Ring for Bi-Masks 22 Skins for Crico-Trainer 27 Hook Ring for Endoscopy Mask 19 Stylet 13 I-Bougie 11 T I-Bougie 10-13 Tracheal structure for Crico-Trainer 27 I-Bougie 10-13 Transparent Head 26 J U U Jet-Ventilation Catheters 13 Universal 8-		07		
Cuff Controller 7 Cuff Manometer 8 - 9 R Cuff Pressure Gauges 7 - 9 Rendell Baker Mask 22 E Reservoir Bag 23 Resuscitators 20 - 21 ET Tube with Stabilizer 6 S F S-Guide 10 Sensitive 8 - 9 Face Masks 22 ScalpelCric 15 Fixation Tape 19 / 22 Silicone Resuscitator Bag Set 20 Fixation Tape 19 / 22 Silicone Face Masks 22 Hook Ring for Bi-Masks 22 Skins for Crico-Trainer 27 Hook Ring for Endoscopy Mask 19 Stylet 13 Intake Valve 13 Surgicic II + III 16 - 17 Intubation Aids 10 - 13 Tracheal structure for Crico-Trainer 27 Intubation Latheters 13 Universal 8 - 9 L X X Larynx for Crico-Trainer 27 X Larynx for Crico-Trainer 27 <				
Cuff Manometer Cuff Pressure Gauges 8 - 9 (7 - 9) Rendell Baker Mask 22 (2) E Reservoir Bag (23) 20 - 21 Endoscopy Mask (21) 19 (22) Seuscitators 20 - 21 ET Tube with Stabilizer 6 S S F S-Guide Sensitive 8 - 9 Face Masks 22 ScalpelCric 15 Fixation Tape 19 / 22 Silicone Resuscitator Bag Set (20) 20 Fixation Tape 19 / 22 Silicone Resuscitator Bag Set (20) 20 Hook Ring for Bi-Masks 22 Skins for Crico-Trainer 27 Hook Ring for Endoscopy Mask 19 Stylet 13 I-Bougie 11 Tracheal structure for Crico-Trainer 27 Intubation Aids 10 - 13 Tracheal structure for Crico-Trainer 27 Intubating Laryngeal Tube iLTS-D 6 Universal 8 - 9 L X X X Larynx for Crico-Trainer 27 X X X Larynx for Crico-Trainer 27 X	· ·		Quicktrach I + II	14
Cuff Pressure Gauges 7-9 Rendell Baker Mask 22 E Reservoir Bag 23 Endoscopy Mask 19 20-21 ET Tube with Stabilizer 6 S F S-Guide 10 Sensitive 8-9 Face Masks 22 ScalpelCric 15 Fixation Tape 19/22 Silicone Resuscitator Bag Set 20 Silicone Face Masks 22 Simulators 26-27 Hook Ring for Bi-Masks 22 Skins for Crico-Trainer 27 Hook Ring for Endoscopy Mask 19 Stylet 13 Surgicric II + III 16-17 Syringe for Laryngeal Tube 5 i-Bougie 11 Tracheal structure for Crico-Trainer 27 Intubation Aids 10-13 Tracheal structure for Crico-Trainer 27 Intubating Laryngeal Tube iLTS-D 6 Transparent Head 8-9 J Universal 8-9 L X Larynx for Crico-Trainer 27 Laryngeal Tubes 4-6		•	D	
E Indoscopy Mask 19 ET Tube with Stabilizer 6 S F Indoscopy Mask 19 F Indoscopy Mask 19 F Indoscopy Mask 19 F Indoscopy Mask 19 F Indose Masks 10-13 F Indose Masks 10-15 F I	Cuff Pressure Gauges	7-9		0.0
Endoscopy Mask 19 ET Tube with Stabilizer 6 S F F S-Guide 9 Sensitive 8-9 Face Masks 22 ScalpelCric 15 Fixation Tape 19/22 Silicone Resuscitator Bag Set 20 Silicone Face Masks 22 H Hook Ring for Bi-Masks 19 Hook Ring for Endoscopy Mask 19 Stylet 3 Surgicric II + III 16-17 Syringe for Laryngeal Tube iLTS-D 6 Tracheal structure for Crico-Trainer 27 Intubation Aids 10-13 Intubation Catheters 13 L L Larynx for Crico-Trainer 27 Laryngeal Tubes 4-6 Resuscitator S Sessitive 8-9 S-Guide 9 Schide 9 Schide 9 Schide 9 Silicone Resuscitator Bag Set 20 Silicone Face Masks 22 Silicone Face Masks 22 Simulators 26 Silicone Face Masks 22 Stylet 13 Surgicric II + III 16-17 Syringe for Laryngeal Tube 27 Tracheal structure for Crico-Trainer 27 Transparent Head 26 V U L Larynx for Crico-Trainer 27 Laryngeal Tubes 4-6				
Endoscopy Mask ET Tube with Stabilizer 6 S F F Face Masks 22 ScalpelCric 15 Fixation Tape 19/22 Silicone Resuscitator Bag Set 20 Silicone Face Masks 22 H Hook Ring for Bi-Masks 22 Hook Ring for Endoscopy Mask 19 Stylet 13 Surgicric II + III 16-17 I Syringe for Laryngeal Tube iLTS-D 6 L L Larynx for Crico-Trainer 27 Larynx for Crico	E			
Face Masks Face Masks Fixation Tape 19 / 22 Fixation Tape 10 / 5 Fixation Tape 10 / 6 Fixation Tape 10 / 7 Fixation Tape 10 / 7 Fixation Tape 11 / 7 Fixation Tape 12 / 7 Fixation Tape 13 / 7 Fixation Tape 15 / 7 Fixation Tape 16 / 7 Fixation Tape 17 / 7 Fixation Tape 18 / 9 Fixation Tape 18 / 9 Fixation Tape 19 / 22 Silicone Resuscitator Bag Set 20 / Silicone Resuscitator Bag Set 21 / 8 Fixation Tape 12 / 7 Fixation Tape 15 / 7 Fixation Tape 16 / 7 Fixation Tape 17 / 7 Fixation Tape 18 / 9 Fixation Tape			Negadonatoro	20 21
Face Masks 22 ScalpelCric 15 Fixation Tape 19/22 Silicone Resuscitator Bag Set 20 Silicone Face Masks 22 H Simulators 26-27 Hook Ring for Bi-Masks 22 Hook Ring for Endoscopy Mask 19 Stylet 32 Intake Valve 23 Intubation Aids 10-13 Intubating Laryngeal Tube iLTS-D 6 L Larynx for Crico-Trainer 27 Laryngeal Tubes 27 Sensitive ScalpelCric 15 ScalpelCric 15 Silicone Resuscitator Bag Set 20 Silicone Resuscitat	ET Tube with Stabilizer	6	S	
Face Masks Face Masks Fixation Tape 19/22 ScalpelCric Fixation Tape 19/22 Silicone Resuscitator Bag Set 20 Silicone Face Masks 22 H Simulators Skins for Crico-Trainer 27 Hook Ring for Bi-Masks 19 Stylet Surgicric II+III Syringe for Laryngeal Tube 5 i-Bougie Intake Valve Intubation Aids Intubation Aids Intubating Laryngeal Tube iLTS-D Jet-Ventilation Catheters 13 L Larynx for Crico-Trainer 27 Laryngeal Tubes 22 ScalpelCric ScalpelCre ScalpelCric ScalpelCre ScalpelCric ScalpelCre Scal			S-Guide	10
Fixation Tape 19/22 Silicone Resuscitator Bag Set Silicone Face Masks 22 H Hook Ring for Bi-Masks 19 Skins for Crico-Trainer 27 Hook Ring for Endoscopy Mask 19 Stylet Surgicric I + II 16 - 17 Syringe for Laryngeal Tube 5 i-Bougie Intubation Aids Intubation Aids Intubating Laryngeal Tube iLTS-D J Jet-Ventilation Catheters 13 L Larynx for Crico-Trainer Laryngeal Tubes 27 Laryngeal Tubes 28 Silicone Resuscitator Bag Set Simulators Simulators Simulators Stylet Surgicric II + III F T Tracheal structure for Crico-Trainer 27 Transparent Head 26 U U Universal 8-9	F		Sensitive	8 - 9
H Hook Ring for Bi-Masks Hook Ring for Endoscopy Mask Hook Ring for Crico-Trainer Skins for Crico-Trainer Stylet Surgicric II + III Syringe for Laryngeal Tube T Tracheal structure for Crico-Trainer Transparent Head D U U U U L L Larynx for Crico-Trainer L Larynx for Crico-Trainer Laryngeal Tubes Silicone Face Masks 26-27 Simulators Skins for Crico-Trainer 17 Trainer 17 Tracheal structure for Crico-Trainer 27 Transparent Head Universal X X X-Changer 12			·	
Hook Ring for Bi-Masks Hook Ring for Endoscopy Mask Hook Ring for Crico-Trainer Stylet Stylet Stylet Hill Surgicric II + III F Tracheal Structure for Crico-Trainer Tracheal structure for Crico-Trainer Transparent Head Tracheal Structure for Crico-Trainer Tracheal Structure for Crico-Train	Fixation Tape	19 / 22		
Hook Ring for Bi-Masks Hook Ring for Endoscopy Mask Hook Ring for Crico-Trainer Is Stylet Stylet Stylet Stylet Stylet Stylet Stylet Stylet Stylet Hold Surgicric II+III FT Tracheal Structure for Crico-Trainer Tracheal structure for Crico-Trainer Transparent Head Head Transparent Head Head Head Head Head Head Head Head	Н			
Hook Ring for Endoscopy Mask 19 Stylet Surgicric II + III Surgicric II + III Syringe for Laryngeal Tube 5 i-Bougie Intake Valve Intubation Aids Intubating Laryngeal Tube iLTS-D Jet-Ventilation Catheters 13 U Larynx for Crico-Trainer Laryngeal Tubes 22 Stylet Surgicric II + III F T Tracheal structure for Crico-Trainer Transparent Head 25 U Universal 8-9 X X-Changer 12		00		
Surgicric II+III 16-17 Syringe for Laryngeal Tube 5 i-Bougie 11 T Intake Valve 23 Intubation Aids 10-13 Intubating Laryngeal Tube iLTS-D 6 J U Jet-Ventilation Catheters 13 L Larynx for Crico-Trainer 27 Laryngeal Tubes 4-6	-			
i-Bougie II T T Tracheal structure for Crico-Trainer 27 Transparent Head Universal Universal X X X-Changer 12 Taryngeal Tubes 4-6	Trook King for Endoscopy Hask	10		
Intake Valve Intubation Aids Intubation Aids Intubating Laryngeal Tube iLTS-D Jet-Ventilation Catheters Larynx for Crico-Trainer Laryngeal Tubes 23 Tracheal structure for Crico-Trainer Transparent Head U U X X-Changer 12 12	I		Syringe for Laryngeal Tube	5
Intake Valve Intubation Aids Intubation Aids Intubating Laryngeal Tube iLTS-D Jet-Ventilation Catheters Larynx for Crico-Trainer Laryngeal Tubes 23 Tracheal structure for Crico-Trainer Transparent Head U U X X-Changer 12 12	i-Bougie	11	т	
Intubation Aids Intubating Laryngeal Tube iLTS-D J U Jet-Ventilation Catheters 13 Universal X Larynx for Crico-Trainer Laryngeal Tubes 26 X X-Changer 12	-	23		07
J Jet-Ventilation Catheters 13 U Universal X L Larynx for Crico-Trainer Laryngeal Tubes 27 Laryngeal Tubes 4-6				
Jet-Ventilation Catheters 13 Universal 8-9 L Larynx for Crico-Trainer 27 Laryngeal Tubes 4-6	Intubating Laryngeal Tube iLTS-D	6	Transparent fleau	20
L X-Changer 12 Larynx for Crico-Trainer 27 Laryngeal Tubes 4-6	J			
Larynx for Crico-Trainer 27 Laryngeal Tubes 4-6	Jet-Ventilation Catheters	13	Universal	8-9
Larynx for Crico-Trainer 27 Laryngeal Tubes X-Changer 12			X	
Laryngeal Tubes 4-6		0.5	X-Changer	12
	•			
Lai yiiqdai rabo Lio b				
	_a.,,.,goai 1000 _10 D	•		
M	M			
Manual Suction Pump 24	·			
Manujet III 18				
Membrane for Endoscopy Mask 19 Monitor 8-9				

/ VBM - Specialists in Airway Management



Our company

Since 1981, we have been developing, producing and selling medical technology solutions in the areas of Airway Management, Accessories for Anesthesia & Intensive Care and Tourniquet Systems.

The family-owned company was founded over 40 years ago by Volker Bertram in Sulz am Neckar, Germany. "It all started with the Cuff Pressure Gauge – still a hidden champion of VBM today," says Carina Bertram, who has managed the company since 2016.

Today, we are a global company, with customers all over the world. However, our roots are in the northern Black Forest - this is where around 200 employees work from development to the finished product.

Our Vision

At VBM we think about the future. As a family business, we have the courage to think long-term and make sustainable decisions. Always with the aim of supplying our customers and ultimately the patients with high-quality products.



VBM Medizintechnik GmbH

Einsteinstrasse 1 72172 Sulz a. N. Germany

Tel.: +49 7454 9596-0 Fax: +49 7454 9596-33

e-mail: sales@vbm-medical.de

www.vbm-medical.de

More product catalogues, brochures, flyers and application videos can be found in the media library on our website.

Connect with us:









